



Vill. & P.O.-Kapgari: P.S.-Jamboni: Dist.-Jhargram (W.B.): Pin.–721505

FEEDBACK ANALYSIS REPORT

FEEDBACK COLLECTED FROM THE STUDENTS

On

Curriculum, Teaching-Learning, Evaluation, Support System & Infrastructure



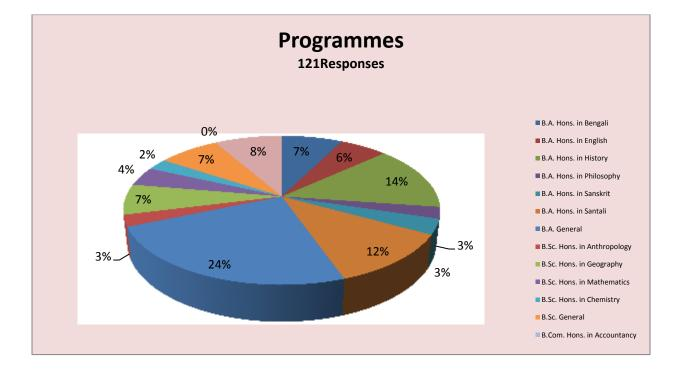
Prepared By

The Internal Quality Assurance Cell (IQAC), Seva Bharati Mahavidyalaya

SESSION: 2019-20

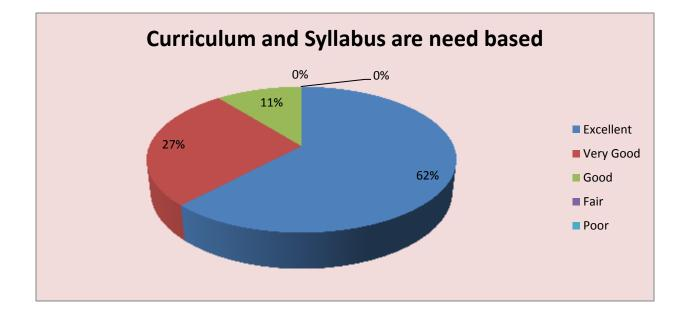
FEEDBACK ANALYSIS: STUDENTS TOTAL FEEDBACK RECEVED: 121

Sl. No.	Name of the Programmes	No. of Resonances
1	B.A. Hons. in Bengali	9
2	B.A. Hons. in English	7
3	B.A. Hons. in History	17
4	B.A. Hons. in Philosophy	3
5	B.A. Hons. in Sanskrit	4
6	B.A. Hons. in Santali	14
7	B.A. General	29
8	B.Sc. Hons. in Anthropology	3
9	B.Sc. Hons. in Geography	8
10	B.Sc. Hons. in Mathematics	5
11	B.Sc. Hons. in Chemistry	3
12	B.Sc. General	9
13	B.Com. Hons. in Accountancy	0
14	B.P.Ed.	10
	Total	121

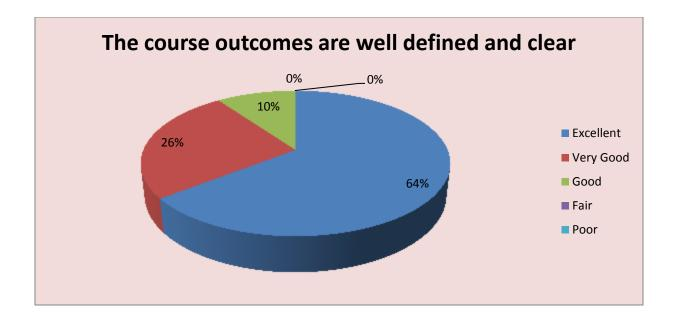


Parameter	Excellent	Very Good	Good	Fair	Poor	Total
Curriculum and Syllabus are need based	75	33	13	0	0	121
Feedback frequency in Percentage	62	27	11	0	0	100

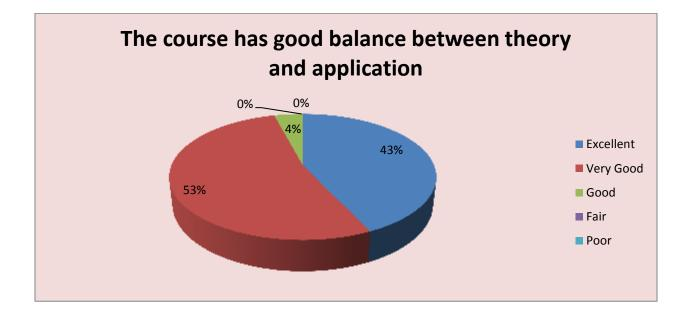
FEEDBACK ON CURRICULUM AND COURSE



Parameter	Excellent	Very Good	Good	Fair	Poor	Total
The course outcomes are well defined and clear	78	31	12	0	0	121
Feedback frequency in Percentage	64	26	10	0	0	100



Parameter	Excellent	Very Good	Good	Fair	Poor	Total
The course has good balance between theory and application	52	64	5	0	0	121
Feedback frequency in Percentage	43	53	14	0	0	100



Parameter	Excellent	Very Good	Good	Fair	Poor	Total
Breadth and depth of course content	74	42	5	0	0	121
Feedback frequency in Percentage	61	35	4	0	0	100

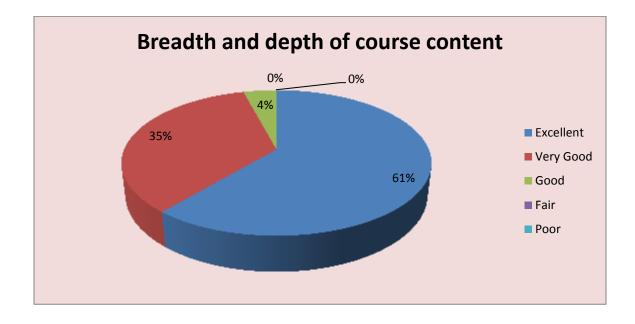
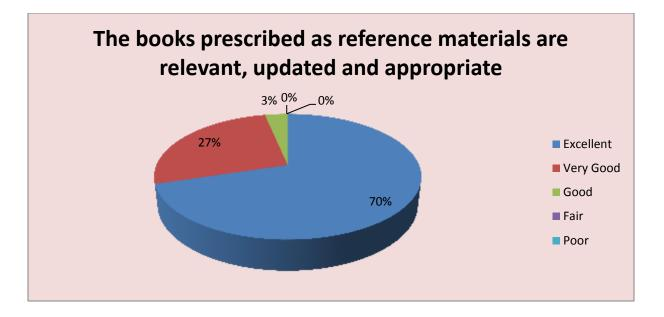
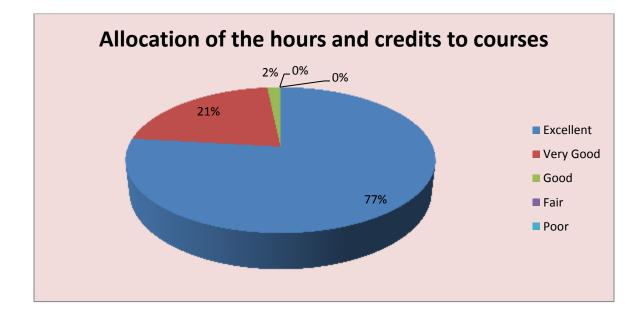


Table. 6 The books prescribed as reference materials are relevant, updated and appropriate feedback responses report

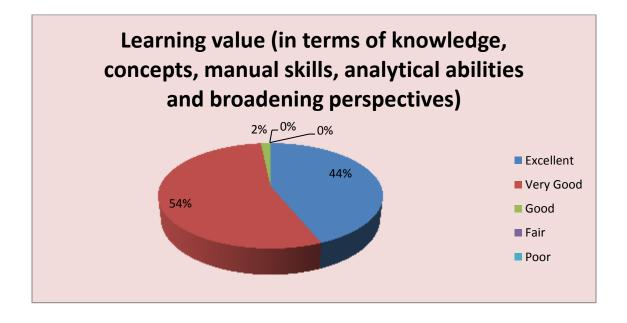
Parameter	Excellent	Very Good	Good	Fair	Poor	Total
The books prescribed as reference materials are relevant, updated and appropriate	85	32	4	0	0	121
Feedback frequency in Percentage	70	27	3	0	0	100



Parameter	Excellent	Very Good	Good	Fair	Poor	Total
Allocation of the hours and credits to courses	93	26	2	0	0	121
Feedback frequency in Percentage	77	21	2	0	0	100

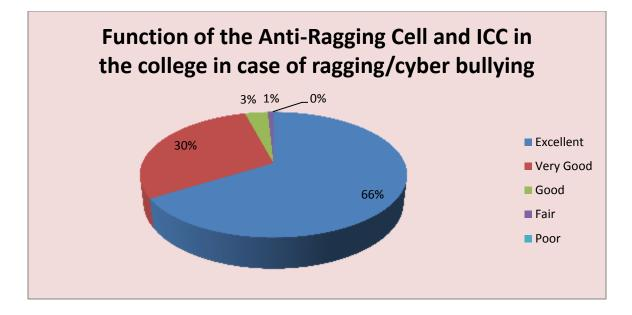


Parameter	Excellent	Very Good	Good	Fair	Poor	Total
Learning value (in terms of knowledge, concepts, manual skills, analytical abilities and broadening perspectives)	53	66	2	0	0	121
Feedback frequency in Percentage	44	54	2	0	0	100

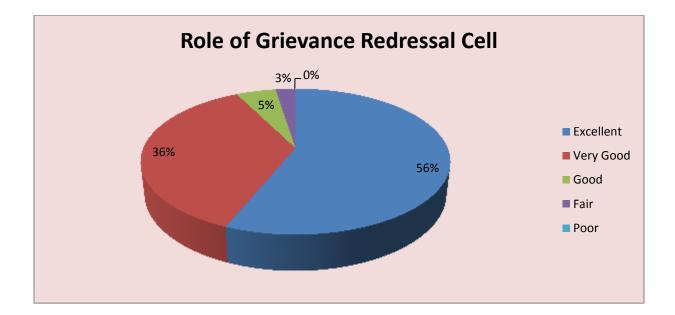


FEEDBACK ON SUPPORT SYSTEM

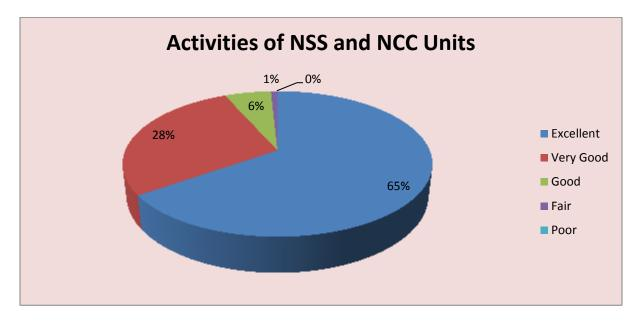
Parameter	Excellent	Very Good	Good	Fair	Poor	Total
Function of the Anti-Ragging Cell and ICC in the college in case of ragging/cyber bullying	80	36	4	1	0	121
Feedback frequency in Percentage	66	30	3	1	0	100



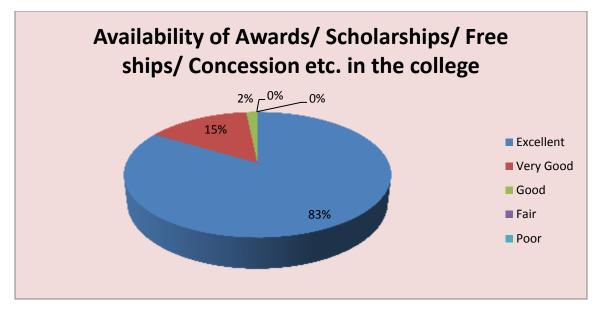
Parameter	Excellent	Very Good	Good	Fair	Poor	Total
Role of Grievance Redressal Cell	68	44	6	3	0	121
Feedback frequency in Percentage	56	36	5	5	0	100



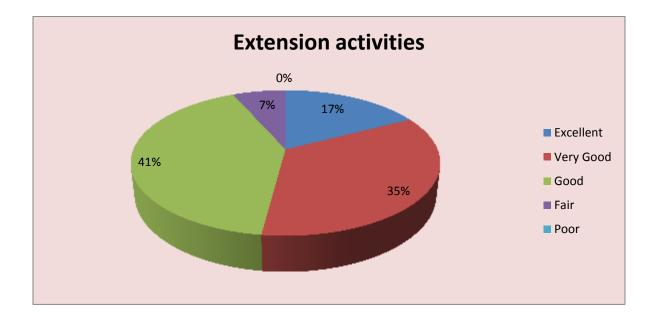
Parameter	Excellent	Very Good	Good	Fair	Poor	Total
Activities of NSS and NCC Units	79	34	7	1	0	121
Feedback frequency in Percentage	65	28	6	1	0	100




Parameter	Excellent	Very Good	Good	Fair	Poor	Total
Availability of Awards/ Scholarships/ Free ships/ Concession etc. in the college	102	18	2	0	0	121
Feedback frequency in Percentage	83	15	2	0	0	100



Parameter	Excellent	Very Good	Good	Fair	Poor	Total
Extension activities	21	42	50	8	0	121
Feedback frequency in Percentage	17	35	41	7	0	100

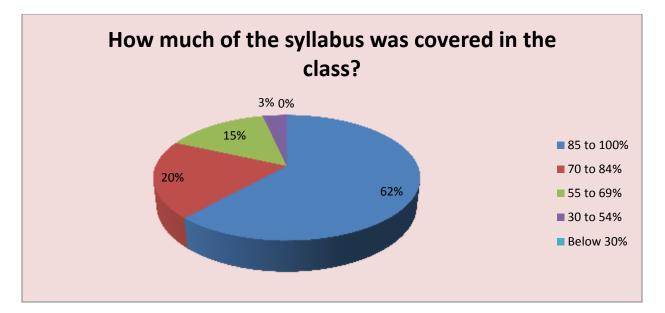


Parameter	Excellent	Very Good	Good	Fair	Poor	Total
Circulation of information and Notices regarding Admission/ commencement of class/ examination/ fee payment/ scholarship/ webinars/ conferences communicated to students through various means	86	21	11	3	0	121
Feedback frequency in Percentage	71	17	9	3	0	100

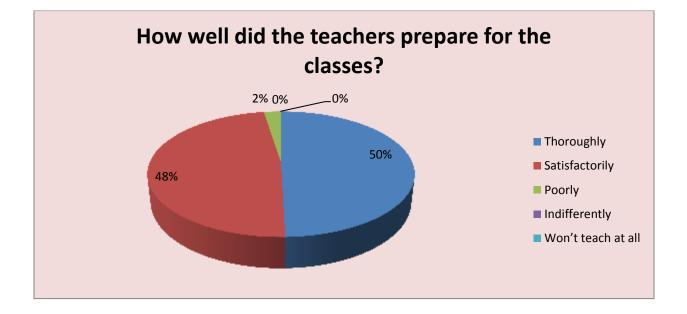


FEEDBACK ON TEACHING, LEARNING AND EVALUATION

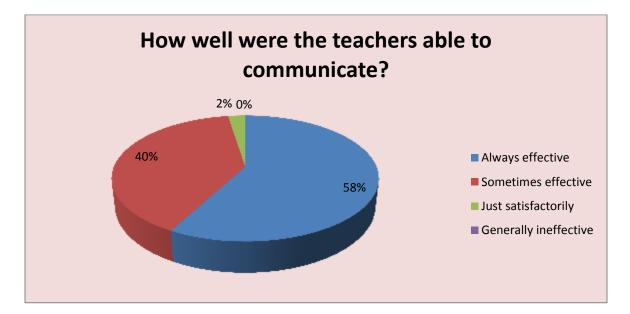
Parameter	85 to 100%	70 to 84%	55 to 69%	30 to 54%	Below 30%	Total
How much of the syllabus was covered in the class?	71	23	17	4	0	121
Feedback frequency in Percentage	62	20	15	4	0	100



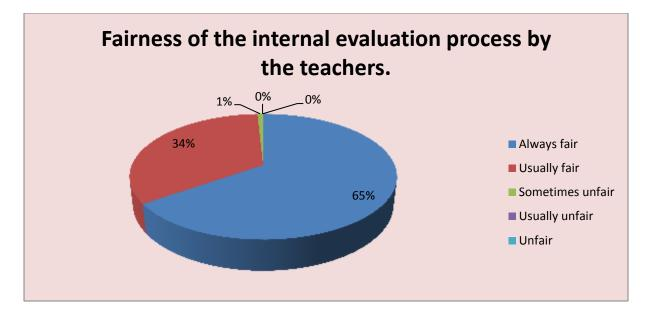
Parameter	Thoroughl y	Satisfactori ly	Poorly	Indifferentl y	Won't teach at all	Total
How well did the teachers prepare for the classes?	60	58	3	0	0	121
Feedback frequency in Percentage	50	48	2	0	0	100



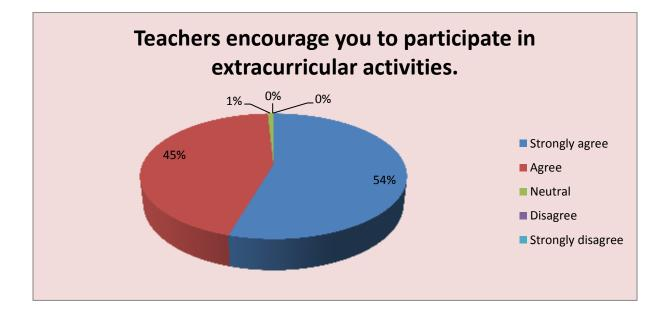
Parameter	Always effective	Sometimes effective	Just satisfactorily	Generally ineffective	Total
How well were the teachers able to communicate?	70	48	3	0	121
Feedback frequency in Percentage	58	40	2	0	100



Parameter	Always fair	Usually fair	Sometimes unfair	Usually unfair	Unfair	Total
Fairness of the internal evaluation process by the teachers.	79	41	1	0	0	121
Feedback frequency in Percentage	65	34	1	0	0	100

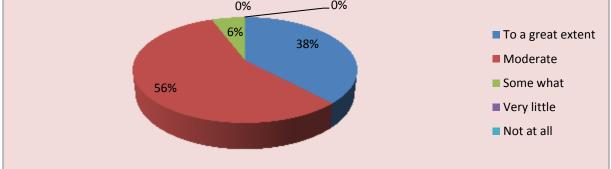


Parameter	Strongly agree	Agree	Neutral	Disagree	Strongly disagree	Total
Teachers encourage you to participate in extracurricular activities.	66	54	1	0	0	121
Feedback frequency in Percentage	54	45	1	0	0	100

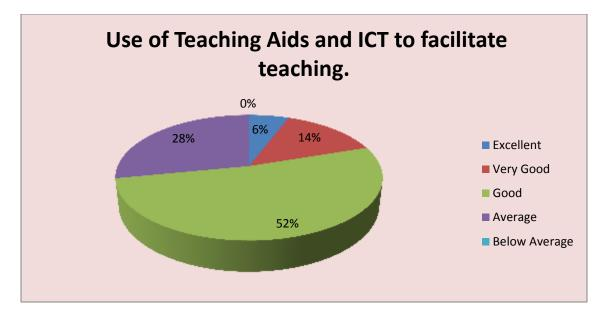


Parameter	To a great extent	Moderate	Some what	Very little	Not at all	Total
Efforts are made by the institute/teachers to inculcate soft skills, life skills and employability skills to make you ready for the world of work.	46	68	7	0	0	121
Feedback frequency in Percentage	38	56	6	0	0	100

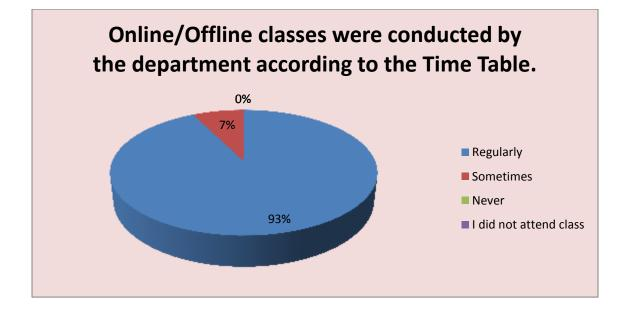
Efforts are made by the institute/teachers to inculcate soft skills, life skills and employability skills to make you ready for the world of work.



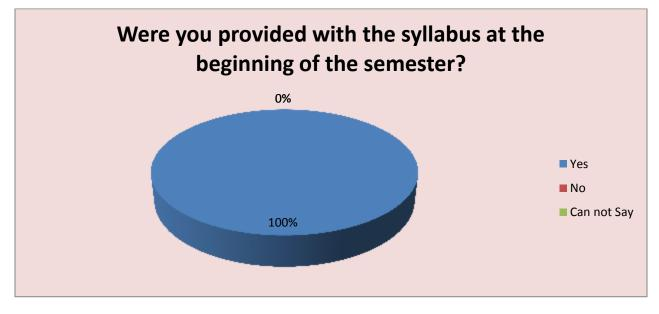
Parameter	Excellent	Very Good	Good	Average	Below Average	Total
Use of Teaching Aids and ICT to facilitate teaching.	7	17	63	34	0	121
Feedback frequency in Percentage	6	14	52	28	0	100



Parameter	Regularly	Sometimes	Never	I did not attend class	Total
Online/Offline classes were conducted by the department according to the Time Table.	112	9	0	0	121
Feedback frequency in Percentage	93	7	0	0	100



Parameter	Yes	No	Can not Say	Total
Were you provided with the syllabus at the beginning of the semester?	121	0	0	121
Feedback frequency in Percentage	100	0	0	100

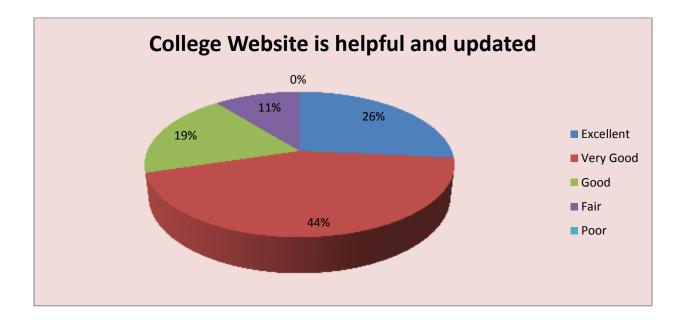


Parameter	Strongly agree	Agree	Neutral	Disagree	Strongly disagree	Total
The overall quality of teaching-learning process in your institute is very good.	13	104	4	0	0	121
Feedback frequency in Percentage	11	86	3	0	0	100

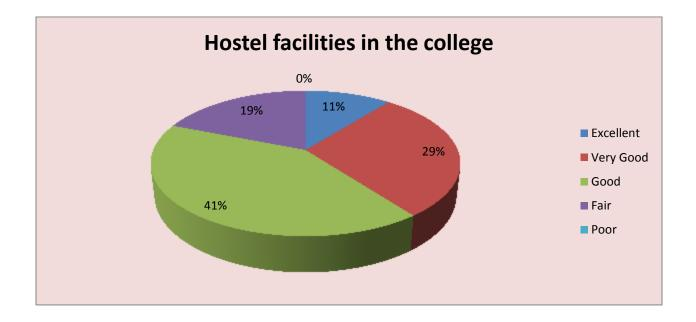


FEEDBACK ON INFRASTRUCTURE AND ADMINISTRATION

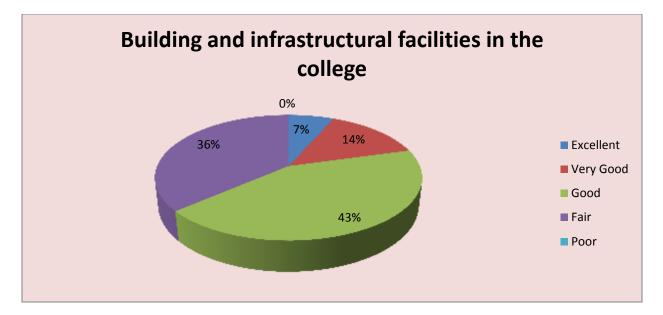
Parameter	Excellent	Very Good	Good	Fair	Poor	Total
College Website is helpful and updated	32	53	23	13	0	121
Feedback frequency in Percentage	26	44	19	11	0	100



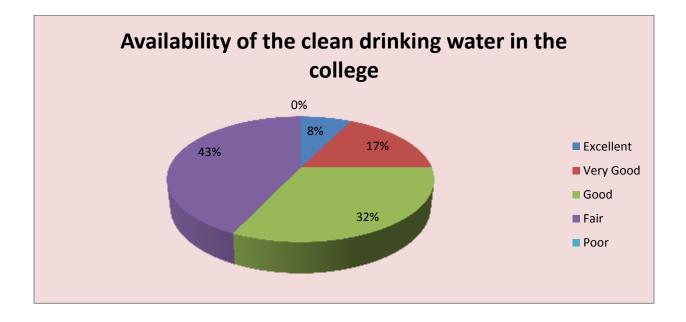
Parameter	Excellent	Very Good	Good	Fair	Poor	Total
Hostel facilities in the college	13	35	50	23	0	156
Feedback frequency in Percentage	11	29	41	19	0	100



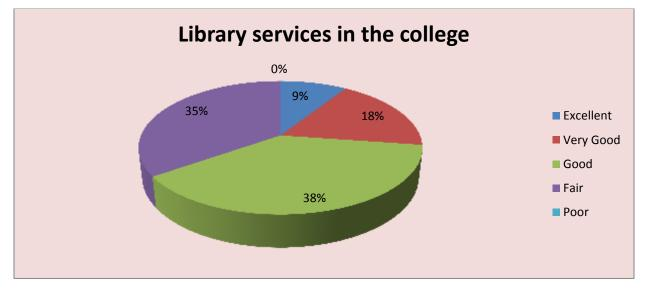
Parameter	Excellent	Very Good	Good	Fair	Poor	Total
Building and infrastructural facilities in the college	8	17	52	44	0	121
Feedback frequency in Percentage	7	14	43	36	0	100



Parameter	Excellent	Very Good	Good	Fair	Poor	Total
Availability of the clean drinking water in the college	9	21	39	52	0	121
Feedback frequency in Percentage	8	17	32	43	0	100



Parameter	Excellent	Very Good	Good	Fair	Poor	Total
Library services in the college	11	22	46	42	0	121
Feedback frequency in Percentage	9	18	38	35	0	100



Parameter	Excellent	Very Good	Good	Fair	Poor	Total
Classrooms are clean and well maintained	15	28	60	18	0	121
Feedback frequency in Percentage	12	23	50	15	0	100

